

Changing the perspective of surface preparation methods through innovation

DINKO CUDIC

SENIOR TECHNICAL ADVISOR

MONTI



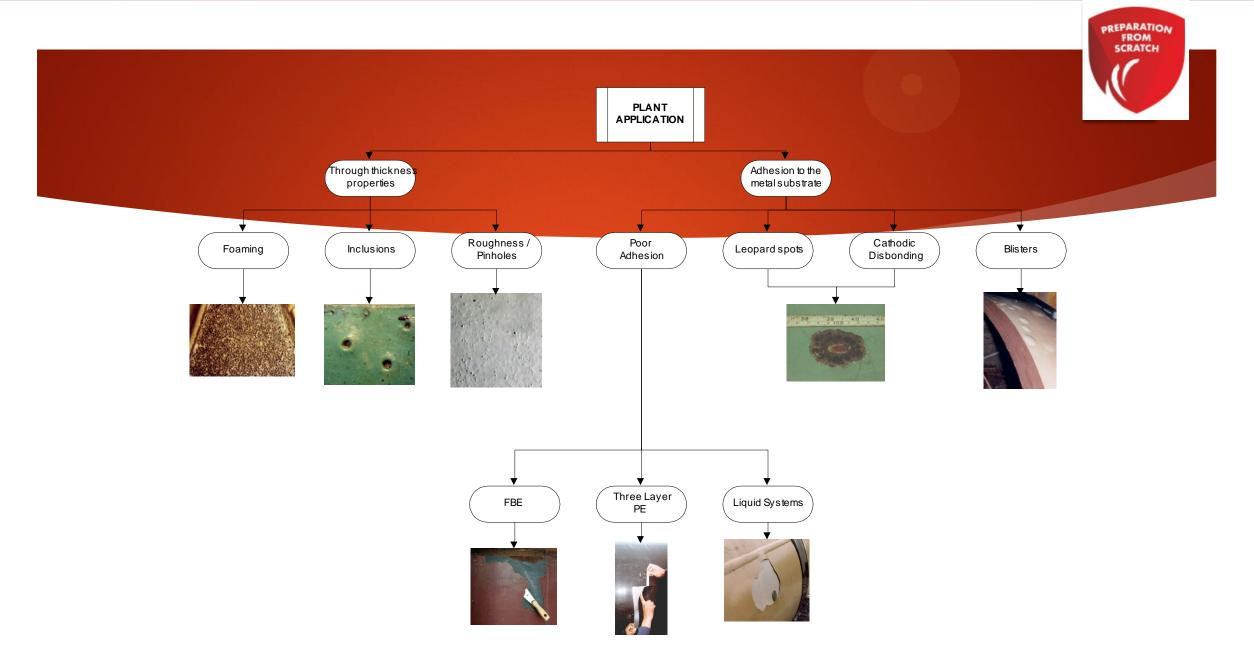
IPLOCA Novel Construction Fall Session, Geneva, 23 - 24 October 2019

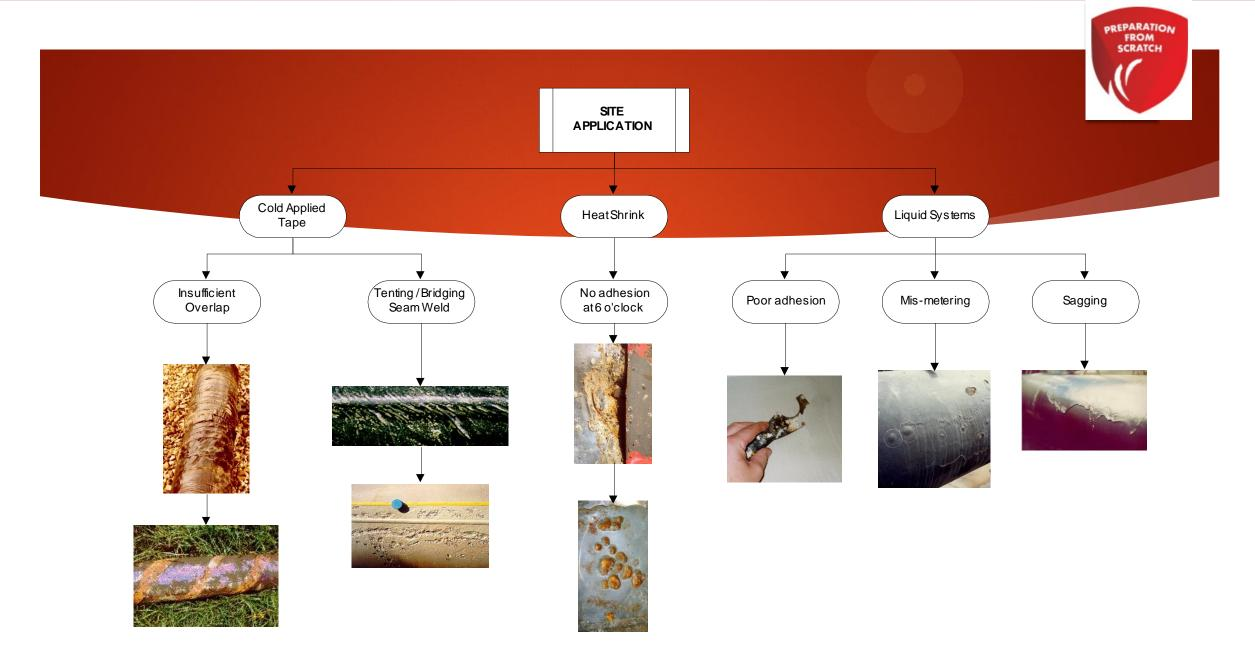






IPLOCA Novel Construction Fall Session, Geneva, 23 - 24 October 2019





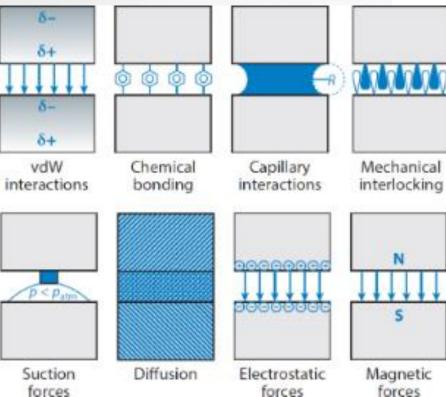
IPLOCA Novel Construction Fall Session, Geneva, 23 - 24 October 2019

Adhesion mechanisms

- Mechanical
- Chemical
- Dispersive
- Electrostatic
- Diffusive









... or even by viscosity



- Epoxy coatings
- Zinc coatings
- Polyurethane coatings
- Acrylic coatings
- Thermal Spray Alu Coating
- Butyl Rubber adhesive coating systems
- PIB-based coating systems
- Wax-based coating systems
- Bitumen Coatings
- > etc....





Mechanical adhesion...

MECHANICAL
INTERLOCKING OR KEEPING
TWO SOLIDS IN CONTACT

The impact of Surface Preparation Method on Coating Performance

Majority of the coatings still used today rely on mechanical adhesive mechanisms





5 6

INADEQUATE SURFACE PREPARATION

THE WORL
OF STEEL

DEFECTIVE COATING MATERIALS

6%

POOR SPECIFICATION COATING SELECTION

11%

APPLICATION ERROS

IPLOCA Novel Construction Fall Session, Geneva, 23 - 24 October 2019

Onshore field joints

- Abrasive
- Compressors
- Abrasive blast units
- Disposal





Offshore field joints

- Space and weight
- Waste management
- Confined space



What are we looking for?

A replacement of abrasive blasting

- Water jetting HPWJ, UHPWJ
- Vapor blasting
- Laser cleaning
- Bristle blasting





FROM SCRATCH









So, for instance by a wirebrush.

Handtool


Visual standard conformance

These coatings manufacturers claim this for complete rehab work



Power tools

- For instance a grinder or rotating brush
- Powertool uses an external power source
- Poor profile and burnishing







Most commonly used method is still abrasive blasting, since 1800s

Effects of profile and peak density

- Pressure
- Media
- Angularity







- Surface preparations standards exist to maximize coating life and minimize costs.
- Surface prep accounts for up to 40% of the cost of a recoat job, asset owners look save cost and time.

note... Rust does have a kind of profile and remains are seen as contamination interfering with adhesion







Standards descriptions

- Mill scale
- Loose rust
- Visible contaminants

- Solvent Cleaning SSPC-SP1 Definition: Solvents such as water, mineral spirits, xylol, toluol etc., are used to remove solvent-soluble foreign matter from the surface of ferrous metals. Rags and solvents must be replenished frequently to avoid spreading the contaminant rather than removing it. Low-pressure (1500 4000 psi) high volume (3 5 gal/min.) water washing with appropriate cleaning chemicals is a recognized "solvent cleaning" method. All surfaces should be should be cleaned per this specification prior to using hand tools or blast equipment.
- **Hand Tool Cleaning SSPC-SP2 (SSI-St3) Definition:** A mechanical method of surface preparation involving wire brushing, scraping, chipping and sanding. Not the most desirable method of surface preparation, but can be used for mild exposure conditions. Optimum performances of protective coatings should not be expected when hand tool cleaning is employed.
- Power Tool Cleaning SSPC-SP3 (SSI-St3) Definition: A mechanical method of surface preparation widely used in industry and involving the use of power sanders or wire brushes, power chipping hammers, abrasive grinding wheels, needle guns etc. Although usually more effective than hand tool cleaning, it is not considered adequate for use under severe exposure conditions or for immersion applications.
- White Metal Blasting SSPC-SP5 (SSI-Sa3), or NACE #1 Definition: The removal of all visible rust, mill scale, paint and contaminants, leaving the metal uniformly white or gray in appearance. This is the ultimate in blast cleaning. Use where maximum performance of protective coatings is necessary due to exceptionally severe conditions such as constant immersion in water or liquid chemicals.
- Commercial Blast SSPC-SP6 (SSI-Sa2), or NACE #3 Definition: All oil, grease, dirt, rust scale and foreign matter are completely removed from the surface and all rust, mill scale and old paint are completely removed by abrasive blasting except for slight shadows, streaks or discolorations caused by rust stain, mill scale oxides or slight, tight resides of paint or coating that remain. If the surface is pitted, slight residue of rust or paint may be found in the bottom of pits; at least two-thirds of each square inch of surface area shall be free of all visible residues and the remainder shall be limited to the light residues mentioned above.
- Brush Off Blast SSPC-SP7 (SSI-Sa1), or NACE #4 Definition: A method in which all oil, grease, dirt, rust scale, loose mill scale, loose rust and loose paint or coatings are removed completely. Tight mill scale and tightly-adhered rust, paint and coatings are permitted to remain. However all mill scale and rust must have been exposed to the abrasive blast pattern sufficiently to expose numerous flecks of the underlying metal fairly uniformly distributed over the entire surface.
- Brush Off Blast SSPC-SP10 (SSI-Sa2 1/2), or NACE #2 Definition: In this method, all oil, grease, dirt, mill scale, rust, corrosion products, oxides, paint or other foreign matter have been completely removed from the surface by abrasive blasting, except for very light shadows, very slight streaks or slight discolorations caused by rust stain, mill scale oxides or slight, tight residues of paint or coating. At least 95% of each square inch of surface area shall be free of all visible residues, and the remainder shall be limited to the light discolorations mentioned above. From a practical standpoint, this is probably the best quality surface preparation that can be expected to today for existing plant facility maintenance work.
- **Power Tool Cleaning to Bare Metal SSPC-SP11 Definition:** Utilizing same equipment as Power Tool Cleaning to remove all visible coatings and contaminants to bare metal substrate.


Pictorial ISO 8501 standard...


ISO 8501 is a pictorial standard

- Sa 1 Light Blast Cleaning
- Sa 2 Thorough Blast Cleaning
- Sa 3 Blast Cleaning to Visually Clean Steel



PREPARATION FROM SCRATCH







Preparation Grades depending on Media Type...

Abrasive grades are to provide roughness or anchor profile as per requirement of a coating system, mainly based on the coating system thickness

Supplement ISO 8501 Preparation grades Sa

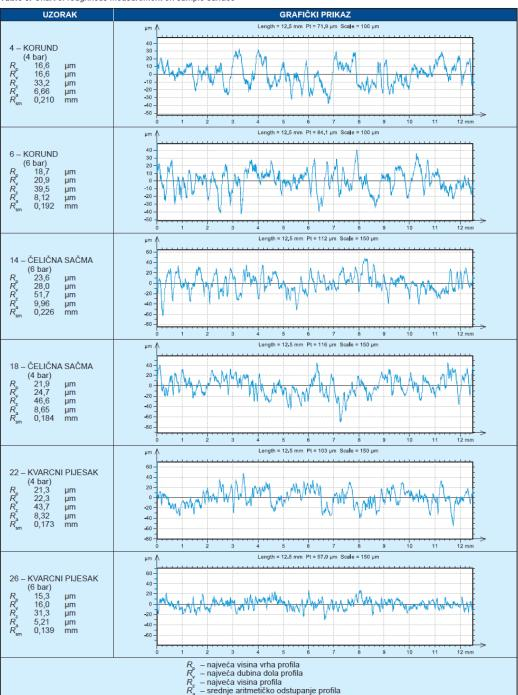
Examples of Sa 3, blasted with various abrasives

Steel plat rustgrade C	
High carbon cast steelshot S100 390 – 530 HV (vickers hardness)	
Steelgrit G070 390 – 530 HV	
Steelgrit G070 700 – 950 HV	
Chilled iron grit G070	
Copperslag grit	
Coalslag grit	

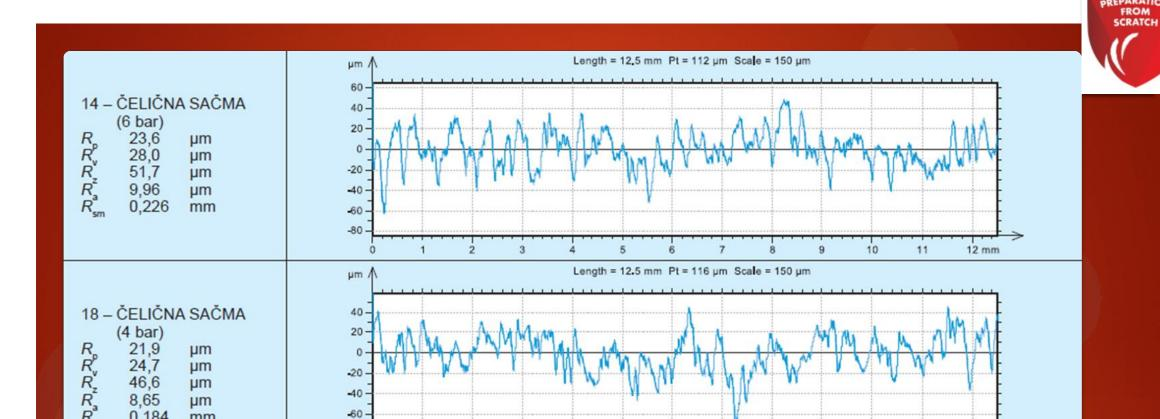


Tablica 5. Grafički prikaz rezultata mjerenja hrapavosti površine uzoraka

Table 5. Chart of roughness measurement on sample surface







12 mm

Results...

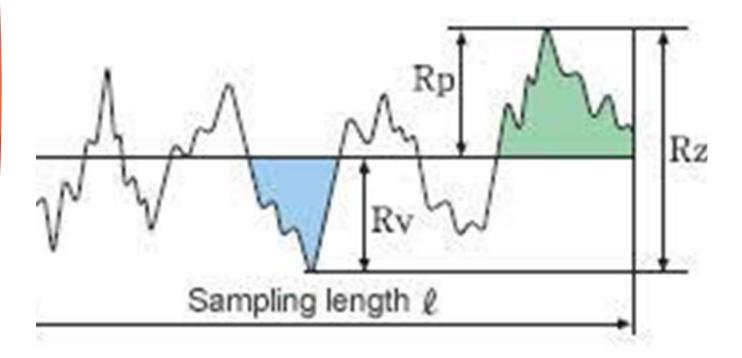
CHILLED IRON GRIT – PROFILE AMPLITUDE

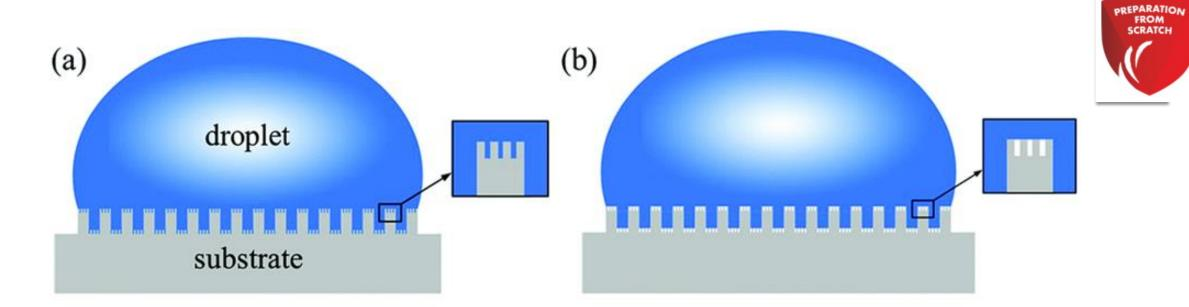
What is the objective for profiling?

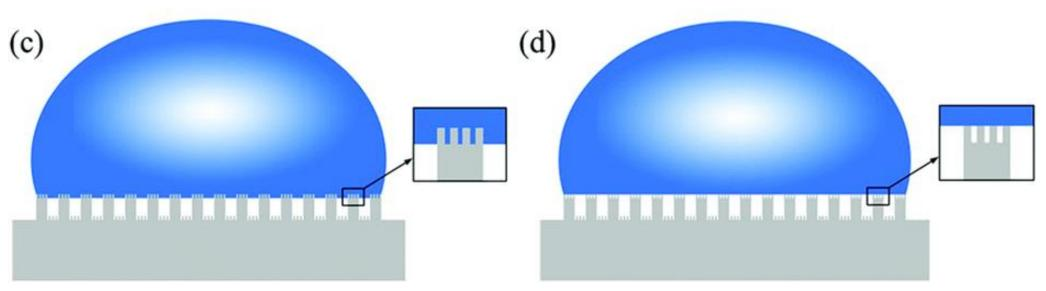
- Increasing the surface area more to cover
- Mechanical bond anchoring or interlocking
- Reduce coating stress during curing and aging - contraction

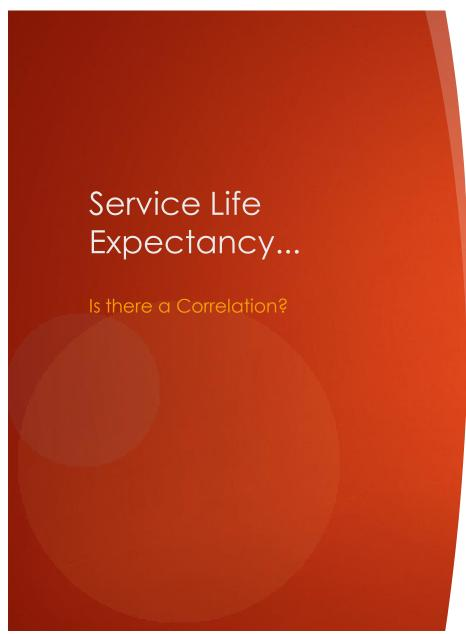


$$z = Rp + Rv$$













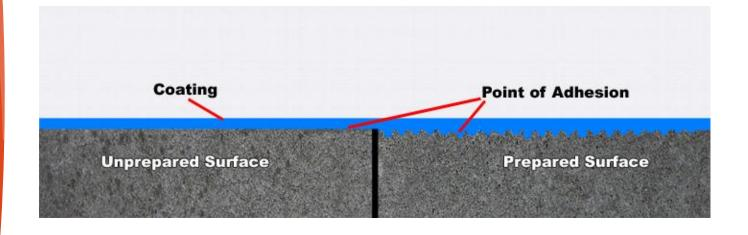


IPLOCA Novel Construction Fall Session, Geneva, 23 - 24 October 2019



Anchor Pattern or Surface Profile

Improves the mechanical bonding or interlocking of a coating to the surface by increasing the surface area.






Best coating in the field

- Long term barrier properties and self repair allowance
- Exhibit durable adhesion
 (questioning the type of adhesion)
 to the substrate
- It must be resistant to cathodic disbondment, if applicable, within defined limits.

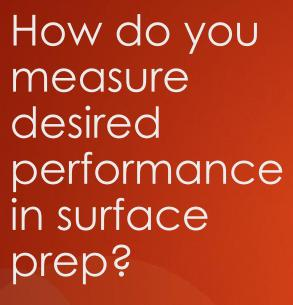


Some paint manufacturers say...



'there is no correlation between surface prep and coating performance'

Is this true or false and does it depend on the point of view of the contractor being the applicator?

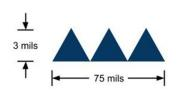


ISO 21809-3 FIELD JOINT COATING

- Density by Rpc?
- Angularity by Ra?
- Regularity by Rz?












Method of 'Bristle Blasting'

- Certainly cleaner than St2 3, and similar to SA3
- Always above 50 Micron Rz with various amount of Rpc, or Ra
- Pre determine the anchor profile, peaks and valleys as well as the peak density as per coating viscosity

IT IS JUST A DIFFERENT METHOD




Bristle blasting






Profile and peak density













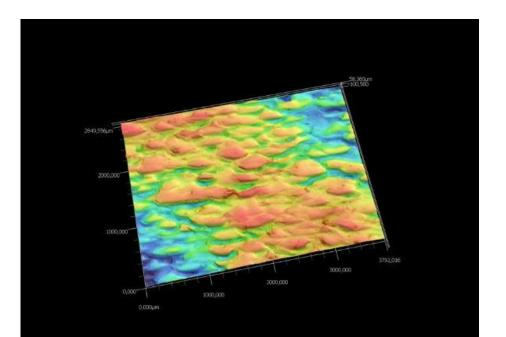







AMI Field Joint Coating, London, 2019









AMI Field Joint Coating, London, 2019



Target to achieve best coating performance?

- Energy efficiency
- Cost efficiency
- No impact to the environment
- No H&S risk dust control
- No change in steel (stress)
- No waste management
- Constant RZ profile
- No confusion about prep quality for coating performance





Why does abrasive blasting as a general term, not just a method, exist in the standards?

The definition should be specific to the profile design relevant to the coating defined by best performance based on the coating 'wettability' (surface tension) and its viscosity.


It should not be about a specific tool on how to achieve the goal but just about the goal and its definition!!!

Innovation


"The electric light did not come from continuous improvement of candles"

Oren Harari









IPLOCA Novel Construction Fall Session, Geneva, 23 - 24 October 2019









The Prepper











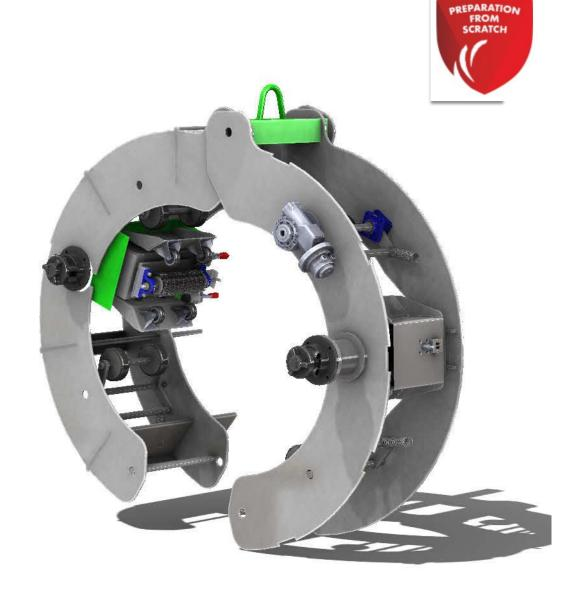
IPLOCA Novel Construction Fall Session, Geneva, 23 - 24 October 2019

Cleantech Prepper

▶Pipe size: 48"

▶Cutback: 300mm (1.15m2)

►Speed: 127 seconds







THE MBX® ADVANTAGE

- Rapidly removes corrosion and oxidation - both hard and soft material
- Performs on uneven surfaces
- Highly flexible in tight areas
- No clogging or gumming of bristles
- No grinding or removal of substrate material
- Efficient cutting action creates angular profile
- Cleans surfaces evenly
- Full visibility of work surface
- No heat development
- Long performance life and low cost of operation
- High safety level

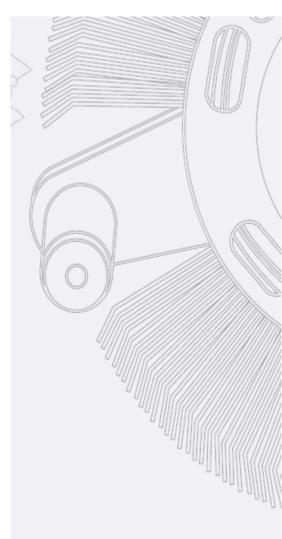
SELECTED MBX® APPLICATIONS

- Removing corrosion and oxidation, rust and scale
- Removing paint, protective coatings and sealers
- Removing vinyl, decals, reflective tape and adhesives
- Removing slag and weld burn, decontaminating metal surfaces
- Creating surface textures from sharp, angular profiles to smooth finish
- Feathering into existing coatings
- Roughing fiberglass, plastic or rubber surfaces for repair or bondina
- Removing residue from industrial, manufacturing or construction operations

THE MBX® TECHNOLOGY

- The flexible-wire belts rotate in a patented housing, spinning outward with centrifugal force and working on a cushion of air
- Specially designed bristles are U-shaped staples inserted through a durable nylon belt and provide safe, long lasting performance
- Bristle tips have a positive rake angle, striking the surface and rebounding in a chiseling actionremoving surface coatings and scale but not substrate material
- Bristle tips are hardened and ground sharp to effectively remove both hard and soft material and create textured surface profiles
- The toothed-wheel design of the eraser enables it to grab the edges of applied vinyl, peeling it from the surface without paint damage or residue







- Low vibration levels
- Easy and safe handling
- U-shaped, anchored wires
- Low sound pressure level of max. 83 dB(A)
- Low rotational speed of max. 3,500 rpm



- Removes rust, paint, underseal and sealants
- Greater adaptability to contoured areas
- Minimal loss of base material
- No smearing and gumming up thanks to minimal generation of heat



IPLOCA Novel Construction Fall Session, Geneva, 23 - 24 October 2019



- Uniform Roughness Profile with constant designed peak height and density
- Oscillating brushes enabling uniform and optimal surface coverage
- Adjustable accelerator bar enables changes to roughness profile
- Process monitoring and auto-adjustment through laser and sensors
- Programmable profile and amplitude selector
- Minimal logistic interventions
- Programmable via smart phone app
- Up to 4x faster than conventional blasting
- Device scalable to larger units
- Recyclable brushes
- Built in dust collection
- Low energy consumption
- Rental options



Technology	Abrasive blasting	Manual handtool	Cleantech Prepper
Mode of operation	Manual / Automated	Manual	Automated
Cleaning impact	High	Low	High
Cleaning speed	High	Slow	High
Consumables and waste	High	High	Low
Repeatability / profile	Mid	Low	High
Profile precision	High	Medium	High
EHS (dust free)	No (optional extra)	No	Yes
Cost to operate	High	Low	Low
Power requirements	High	Low	Low
Equipment footprint	Large	Small	Small
PPE / HSE impact	High	High	Low

Comparison





SMALL STEPS MAKE A BIG DIFFERENCE

SUSTAINABILITY IS A CORE VALUE THAT YOU UPHOLD EVERY TIME YOU USE MONTIPOWER PRODUCTS.

The superior method of surface preparation involves removing rust without loose abrasives and preparing substrates through a hand-help high impact, semi-automatic or automatic wire blast.

This approach is safer for people and cleaner for our environment than traditional arit blasting



Coating is only as good as the surface preparation and application







QUALITY MADE IN GERMANY SINCE 1987